Centennial Academy Academic Accountability Committee Report

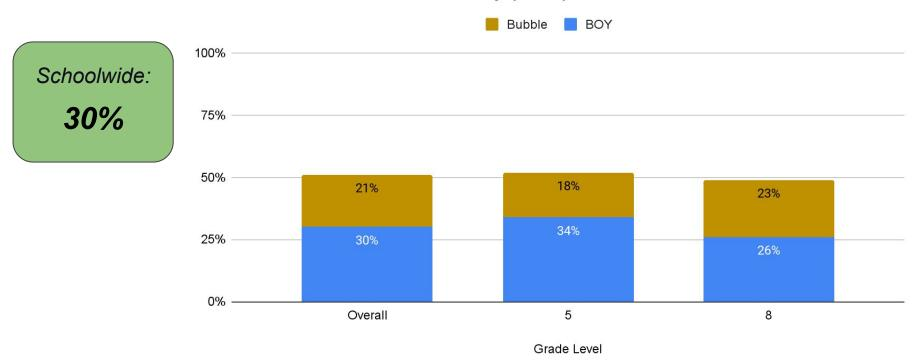
October 23, 2023



ACADEMICS - MAP Proficiency (Science) 2023-2024 Goal: 7% point increase (20%)

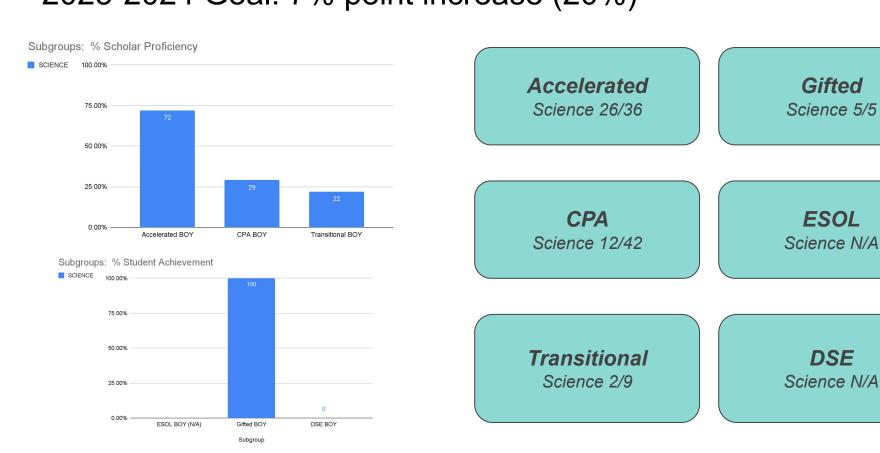






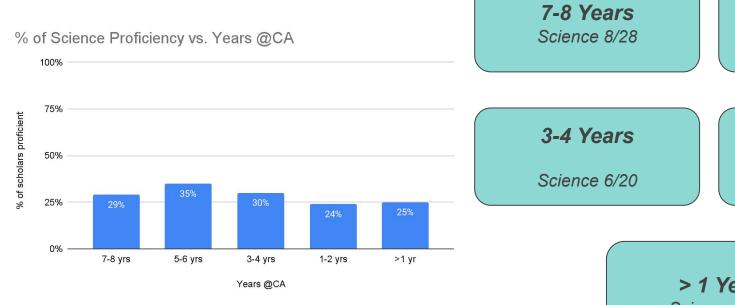
ACADEMICS - MAP Proficiency (Subgroups) 2023-2024 Goal: 7% point increase (20%)





ACADEMICS - MAP Proficiency (Subgroups) 2023-2024 Goal: 7% point increase (20%)





5-6 Years Science 14/40

1-2 Years Science 10/41

> > 1 Year Science 3/12

ATTENDANCE



2023-2024 Goal: 83% scholars attend 90% enrolled days

Centennial Academy Current Status:	73% of Centennial Academy scholars attended 90% of enrolled days (192 out of 721 scholars missed 4 or more days of school)
	CCRPI Attendance Calculation: 82% (excludes scholars w/ less than 30 days enrollment)
CPA Current Status:	72% of CPA scholars attended 90% of enrolled days (48 out of 173 CPA scholars missed 4 or more days of school)
Transitional Current Status:	71% of transitional scholars attended 90% of enrolled days (20 out of 68 transitional scholars missed 4 or more days of school)

Aug	Sep	Oct	Nov	Dec	Jan	Feb	Mar	Apr	May
71%	73%								

ATTENDANCE - Strategies to Improve



2023-2024 Goal: 83% scholars attend 90% enrolled days

Centennial Academy Attendance Initiative	 Schoolwide Attendance Palooza concluded on Oct 2. Recognized Scholars and Staff for Perfect Homeroom Attendance weekly. Included Perfect Attendance Winners on Leadership Day. Enhanced Withdrawal Process via Family Liaison. Staff must log family contact in IC. Provide APs with chronic absenteeism list. Equip teachers with absenteeism data via LinkIt! Platform. Commence Early Dismissal tracking for increased awareness.
CPA Attendance Initiative	 Notify Community Engagement Coordinator for Schoolwide Attendance Initiatives Notify families through social media and google classrooms
Transitional Attendance Initiative	 Notify Administration of Schoolwide Attendance Initiatives Print fliers to hang in transitional housing Social Media Google Classroom

DISCIPLINE - # Major Consequences 2023-2024 Goal: 20% Decrease (466 referrals)



	Gra	ade Level	Septemb	er		YTD	Repeat Scholar		Trends			
	K			2		2		0	Tantrum			
	1st			1		3	1 (new sch	nolar)	Hitting			
	2nd	d		11		14	3 (1 unenro	olled)	Defiance, Insubordination			١
	3rd	l		0		5		0		Horseplay		
	4th	Ith 4		4	14			2	Fighting			
	5th	ı	2		2 7			1 Disrespect		espect	pect	
	6th	ı	2		2 8			2 Fighting		hting		
	7th	ı	9		11			6	Non-Compliance, Fighting			9
	8th	l		4	15		3		Fight			
		Total 35		35		79						
Aug		Sep	Oct	No	ov	Dec	Jan	F	eb	Mar	Apr	May
44		35										

LEADERSHIP



2023-2024 Goal: 100% scholars serving as leaders

Grade Level	# Scholars	% Scholars
Kindergarten	56 / 71	79%
1st Grade	72 / 82	88%
2nd Grade	78 / 94	83%
3rd Grade	49 / 83	59%
4th Grade	68 / 73	93%
5th Grade	54 / 84	64%
6th Grade	48 / 78	62%
7th Grade	67 / 75	89%
8th Grade	75 / 81	93%
Total	567 / 721	79%

Leadership Opportunities

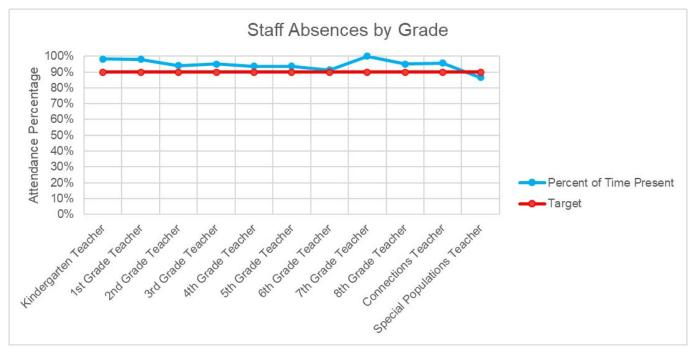
Sports, New Student Helper, Squads, Clubs, Class/School Job, Representative, School Presenter, School Play

Aug	Sep	Oct	Nov	Dec	Jan	Feb	Mar	Apr	May
65%	79%								

STAFF - Attendance

2023-2024 Goal: 90% Present





Au	g	Sep	Oct	Nov	Dec	Jan	Feb	Mar	Apr	May
95%	6	94%								

PARENTS



2023-2024 Goal: 95% Parent-Teacher Conference Participation

Parent Event Attendance							
Parent University	9/12	12					
Commitment to Excellence	9/23	297					
8th Grade Parent Night	9/26 & 9/27	31					
HERO Breakfast	9/27	20					
Coffee w/ Principal	9/28	26					

YTD Actual Conferences

TBD%

Participation

Parent-Teacher Conferences					
10/20					

Aug	Sep	Oct	Nov	Dec	Jan	Feb	Mar	Apr	May